SUMITOMO

SUMITOMO CONSTRUCTION MACHINERY CO., LTD.

731-1 Naganumahara-cho, Inage-ku,Chiba, 263-0001 Japan For further information please contact: Phone: +81-43-420-1829 Facsimile: +81-43-420-1907

We are constantly improving our products and therefore reserve the right to change designs and specifications without notice. Illustrations may include optional equipment and accessories and may not include all standard equipment.

SUNITONO SHEO-SE

- Engine Rated Power (Net): 41.1 kW · 55.8 PS
- Operating Weight:
- SH80-6B with dozer blade 8,060 kg as standard spec

Photos may include optional equipment

■ Bucket Capactiy (ISO Heaped): 0.38 m³





Advanced capabilities for greater confidence.

Exceptional performance in a well-styled package, the SH80-6B is equipped with the largest bucket in its class for performance that exceeds other brands. Faster work speed is a given, with control also drastically improved for an excavator that can be easily handled by any worker.

Styled to match its performance, the SH80-6B also provides exceptional comfort. Confidence and satisfaction are assured with every moment of use.



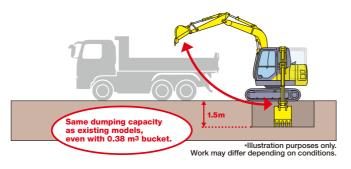
Excellent digging force

Both the arm and bucket are backed with class-leading digging force for smooth excavation work.



Greater truck dumping efficiency

Stronger boom hydraulics for smoother loading operation.



Better work at close proximities


Easier when working close to the excavator with the bottom of the bucket. The tips of the bucket and end of the blade overlap to make it easier to scoop up excess soil or rocks.

Bucket tips and blade overlap by 100 mm

Blade is optional

Special bucket designed for durability

The bucket has been designed exclusively for outstanding durability in tough environments with features such as more effective use of stronger and thicker plates. Bucket pins use oil-impregnated sintered bushes designed for a long operating life.





Luxurious cab styling for great on-site presence

Cab concepts from other models are taken into new design for more comfortable cab and makes the excavator instantly stand out during work.

The SH80-6B oozes presence on any site.

Designed for excellent access

Wider door openings together with larger handrails and non-slip plate provide better access to the cab.





ew non-slip plate

High-rigidity cab to protect against rollovers

A stronger cab frame and other improvements drastically increase cab rigidity for further safety during unexpected rollovers.

•3-fold increase in rigidity



Wiper with rise-up mechanism

A wiper with rise-up mechanism has been used for better performance in the rain. This increases visibility when the wiper is sweeping, as the arm stay out of the way.



Engine compliant with U.S. EPA Tier 3 and Euro Stage III A exhaust gas regulations

The SH80-6B is powered by an engine for high power and outstanding eco-friendly driving.

Compliant with U.S. EPA Tier 3 and Euro Stage III A exhaust gas regulations, the engine is also user-friendly with electric control governor and EGR system which contributes to excellent fuel efficiency to help reduce running costs.



Cooled EGR system (air-cooled)

An air cooler is equipped with the EGR (Exhaust Gas Recirculation), which reduces the volume of exhaust gas by recirculating it. Increasing the EGR volume to limit combustion temperature helps to reduce NOx and fuel consumption even further.

One-touch idle and auto-idle function

Comes equipped with Sumitomo's proprietary one-touch idle and auto-idle functions, which help to minimise unnecessary fuel consumption and cut back fuel costs.



Ample 120 L capacity fuel tank

The high capacity fuel tank and low fuel consumption mean a longer time between refueling, and thus longer operation.

Safe and comfortable cabin for amenity and authority.

Thoroughly designed with the operator in mind,

the new cab design of the SH80-6B improves operating visibility and safety with a wide, spacious interior reminiscent of larger class models.

A full range of accessories are also available for added comfort, like reclining seats and auto air-conditioning. An unprecedented level of luxury ensures peace of mind during work, and ultimate relaxation during breaks for an all-round quality experience.



Cabin designed for comfort and reduced stress

A supreme interior finish that goes well beyond its class, super-comfortable seats and an ergonomically-arranged equipment layout. The SH80-6B interior is engineered for stress-free operation no matter how long the work is.


Comfortable reclining seat

The operator's seat comes with a full-range adjustment mechanism to ensure the optimum operating position, while the wider seat area is designed to reduce fatigue. Reclining is available over a larger range of angles, making rest times much more rewarding.



Ultra water and stain resistant seat

Seats with an excellent level of water-resistance have been used to protect against rain, dust and dirt with a water-repelling seat texture designed for a wide range of worksites.



Superb operating visibility for a safer worksite

The new cab and single glass sheet on the right ensure excellent operating visibility. The wide, unobstructed view means better safety for all.





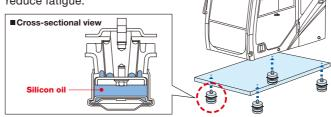
Functional meters and switch panel

Simple, easy-to-read meters have been used. The switch panel has been designed to be read and controlled easily with its universal design.



Cab mounts for increased comfort

The fluid mounts efficiently absorb shocks and vibrations being transmitted throughout the cab to increase comfort and reduce fatigue.



AM/FM stereo radio (with USB & AUX port)

An AM/FM stereo radio has been provided to enhance enjoyment. The USB and AUX ports allow users to listen to their favorite music through the radio speakers.



Auto air-conditioning for greater comfort

An auto air-conditioning system is installed as standard for greater comfort by optimising the layout of the air channels. The air vents feature round grills that can be adjusted over a wide range of angles, and the entire system is designed for greater comfort in the cabin to help reduce operator fatigue.



Truly spacious interior

Interior space has been greatly enlarged over the previous model (SH75-3B). A wide seat adjustment range means operators can customise the seat to their optimum position, regardless of their frame.



■ Main accessories for increasing comfort









■ Multifunctional storage compartments













Safety accessories



Ease of maintenance to minimise work interruptions.

Easy maintenance and tough durability are essential for an excavator to work for a long time. The SH80-6B provides ground level access that makes daily maintenance and management so much easier.

High level of cooling performance required for peace of mind during heavy lifting,

better durability of each part, longer operating life of joints and

a whole host of other mechanical improvements have been made to every component.

Reliability for non-stop work is another quality feature that makes a positive difference.



Ground level access for easier inspection and maintenance

Components requiring inspections are located at centre so that inspections, maintenance, cleaning and refilling work can be conducted without having to climb onto upper structure of the excavator. Outstanding cleaning capability helps to improve reliability under high load work and makes the dustproof net easier to clean.



● Easy filter replacement

Designed for cooling





One-touch release front face protection net for radiator

The front face protection net for radiator can be removed for cleaning. Trapped dust, dirt and other material can be cleaned off to clear blockages and restore engine cooling performance.









Air-conditioning unit external filter



Easier to clean cab floor

The edges around the floor mat are higher, and the addition of a lip make it easy to wash clean the dirty cab floor

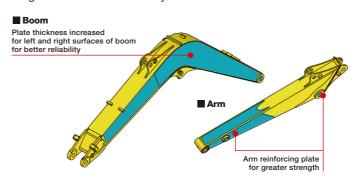






Even greater rigidity

A lightweight, high-rigidity and high-strength type structure has been used for the boom and arm that is essential for excavator operations. This helps to increase work precision, as well as ensure more than adequate durability for a wide range of worksites and heavy loads.

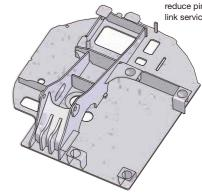


■ High-rigidity swing frame A single-plate high-rigidity swing frame has been used. This helps protect

equipment and hoses from sharp objects beneath the frame.

Increased track link M-type seal + pin rigidity

M-type seals with excellent sealing characteristics help to retain grease for longer. Increased hardness also helps to reduce pin wear. The result is a longer link service life and less operating noise



EMS for outstanding maintenance of joints

The new EMS (Easy Maintenance System) uses newly designed steel bushes and keeps joints constantly lubricated, with 250-hour greasing intervals around the bucket, and 1,000-hour greasing intervals for other sections. This reduces wear and rattling, and significantly extends the service life of the components.

• Bucket greasing interval: 250 hours • Greasing interval for other sections: 1,000 hours



Precautionary use of EMS 1) Grease is enclosed, however greasing is necessary every 1,000 urs or six months depending on the level of dusting conditions

(3) Greasing is also recommended after use with hydraulic breakers crushers or other high impact attachments such as rock saws. (4) Bucket pins should be cleaned thoroughly when removing or attaching new buckets.

(2) Greasing is also necessary after any components have been

erged underwater for prolonged periods

High-performance return filter for extending maintenance intervals

A high-performance return filter has been used for a hydraulic oil change interval of 5,000 hours, and filter service life of 2,000 hours, thus reducing maintenance work and cost.

Hydraulic oil change:

5,000 hours • Life of filter: 2,000 hours



■ Main Equipment

[Hydraulic system]

- •High-performance cleaning filter
- Automatic 2-speed travel
- Aux. valve

[Safety equipment]

- Rearview mirror (left/right)
- •Engine neutral start function
- Seat belt
- ●Travel alarm
- ●Engine room firewall
- ●Fan guard
- •Engine emergency stop switch
- Gate lock lever

[Cab/interior equipment]

- Seat suspension
- •Fluid mounts
- •Full-automatic air-conditioner with external air intake
- Water-resistant operator's seat
 Front fa
- •Interior lamp (with auto-off function)
- •AM/FM stereo radio (with USB & AUX port)
- ●Floor mat
- Armrest and headrest
- Defroster
- •Wiper with rise-up mechanism
- ●Cup holder
- Clock
- Magazine rack
- Accessory case
- Ashtray and cigarette lighter
- Coat hook

[Others]

- •Engine compliant with U.S. EPA Tier 3 and Euro Stage III A exhaust gas regulations
- ●New EMS (Easy Maintenance System)
- •Long-life hydraulic oil
- •Front face protective net for radiator
- ●Tool kit
- Grease gun
- ●One-touch idle and auto-idle function
- ●Fuel filter
- •Fuel pre-filter
- ●Fuel-water separator
- •Double-element air cleaner
- •Grease-enclosed links
- Bucket anti-clatter
- ●Toolbox

Accessories

○:standard ●:optional

SH80-6B		Non Blade specifications	Blade specifications
Base	450 mm grouser shoe	0	0
	450 mm link chain with rubber pads	•	•
	600 mm grouser shoe	•	•
	Lower under cover	0	0
	Blade	_	0
Bucket	0.38 m ³	0	©
Arm	1.69 m	©	©
Boom	3.5 m	0	0
Auxiliary piping	Breaker circuit	•	•
	Multi purpose piping	•	•
Cab interior equipment/ other	AM/FM stereo radio	0	©
	12 V power (DC-DC converter)	•	•
	Cab head guard (FOPS level 2)	•	•
	Cab-top lights	•	•
	Boom foot light	•	•

■ Accessories (option)





■ Diesel refuel pump





12 V power

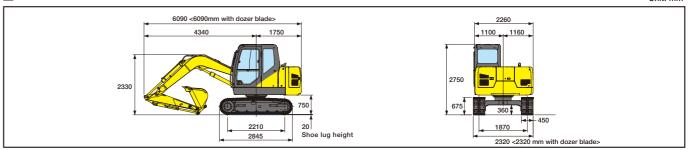


■ Two lights (top of cab, left of boom)

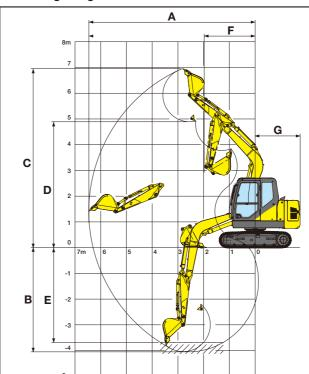
■ Main Specifications

	SH80-6B <with blade="" dozer=""></with>		
	Bucket capacity	0.38 m ³	
Basic	Operating weight	7,570 kg <8,060 kg>	
	Engine: make & model	Yanmar 4TNV98-Z	
	Rated output	41.1 kW/2,000 min ⁻¹	
	Displacement	3.318 L (3,318 cc)	
Dimensions	Total transportation length	6,090 mm <6,090 mm>	
	Total transportation width	2,320 mm <2,320 mm>	
	Total transportation height	2,750 mm <2,750 mm>	
	Total crawler length	2,845 mm <2,845 mm>	
	Total crawler width	2,320 mm <2,320 mm>	
	Standard shoe width	450 (grouser shoe) mm	
Performance	Travel speed: high/low	5.0/3.1 km/h	
	Gradeability	70% (35°)	
	Swing speed	11.1 min-1	
	Bucket digging force	56.4 kN	
	Bucket arm force	39.3 kN	
Hydraulic equipment	Pump type	1 x double variable displacement axial piston pump	
	Maximum pressure	29.4 MPa	
	Travel motor	2 x variable displacement axial piston motors	
	Parking brake	Mechanical lock	
	Swing motor	1 x fixed displacement axial piston motor	
Capacity	Fuel tank capacity	120 L	
	Hydraulic oil tank capacity	51 L	

■ Dimensions Unit: mm



■ Working Range



■ Working Range

Arm length	1.69 m Arm	
A Max digging radius	6,460 mm	
B Max digging depth	4,050 mm	
C Max digging height	6,950 mm	
D Max dumping height	4,890 mm	
E Max vertical wall cut depth	3,680 mm	
F Min front swing radius	1,980 mm	
G Tail swing radius	1,750 mm	